

LAW ENFORCEMENT AND EMERGENCY MANAGEMENT LIGHTING AND ELEVATION SOLUTIONS





Watch Product Video



Visit Corporate Website



Download Product Brochure



Watch Corporate Video

MOBILE LIGHTING, VIDEO AND COMMUNICATIONS SOLUTIONS

The Will-Burt Company, located in Orrville, Ohio, USA, is the world's premier manufacturer of telescoping pneumatic and mechanical masts, light towers, video towers and lattice tower elevation solutions – the world's one stop shop offering virtually every payload elevation solution from one source – for law enforcement, military, fire, cellular, broadcast, entertainment and other applications. Will-Burt is an employee-owned company that has been operating nearly 100 years, providing the best elevation and payload integration solutions available. Will-Burt has



100 years, providing the best elevation and payload integration solutions available. Will-Burt has a strong commitment to the continuous improvement process set forth by its ISO 9001:2015 certified quality system.

Will-Burt Night Scan® Light Tower and Video Advantages

- Minimal vehicle space required with lightweight and compact design
- Full internal wired design protects payload power and data transmission lines
- Provides 360° of light dual tilt feature provides light in two directions at once
- Fast and Flexible light at any height and in any direction and automatic stow function
- Reliable in extreme environments tested and proven in the cold and ice of Canada and the heat and dust of Afghanistan
- Designed to accommodate cameras in combination with lights or camera only
- Easy and safe to operate with multi-function hand held control with LED information screen

Will-Burt can install lights on any vehicle, new or already in service.

Squad / Utility and Mobile Command, Pumper, Engine, Rescue, Hazmat, Aerial, ARFF

CONTENTS



NIGHT SCAN® LIGHTING SOLUTIONS...... 3-7



ELEVATION SOLUTIONS......11-19



LIGHTING GUIDE 8-9



INTEGRATED VIDEO SYSTEMS20-25



LIGHTING
ACCESSORIES10



VIDEO ACCESSORIES......26-27

NIGHT SCAN® CHIEF

The Will-Burt Night Scan® Chief is a roof-mounted, fold-down light tower which requires no interior vehicle space. It is typically used on medium-size rescue, pumper rescue, service and utility vehicles. The Night Scan® Chief features a self-contained air system (no external air supply needed) and is available with all DC (12V/24V DC) operations in which generator or inverter is not required.

Night Scan® Chief	1.0	1.8	2.3		
Height (ft.) / (m)	3.25 / 1	6 / 1.8	7.5 / 2.3		
System Weight Range (lb.) / (kg)	97 lb. / 44 kg - 135 lb. / 61 kg				
Auto Deploy and Auto Stow®	Yes	Yes	Yes		
Time to Light	8 seconds	8 seconds	10 seconds		
Number of Lights Available	2 or 4	2 or 4	2, 4 or 6		
Light Type Available	LED	LED	LED		
Maximum Lumens	80000	140000	140000		
Full Pan and Tilt Light Positioning	Yes	Yes	Yes		
Opposable Light Fixtures	No	No	No		
VDC / Watts Maximum	12 or 24 / 500	12 or 24 / 640	12 or 24 / 920		
VAC / Watts Maximum	120 or 240 / 6000	120 or 240 / 6000	120 or 240 / 6000		
Profiler – Space-Saving Fixture Option	Yes - 2 or 3 lights	Yes - 2 or 3 lights	Yes - 2 or 3 lights		
Beacon Light Option	Yes	Yes	Yes		
Camera Option	Yes	Yes	Yes		
Color Option	Standard Color White. Black Option for Additional Charge.				
*Wind Speed Survival	140+ mph / 225+ km/h	140+ mph / 225+ km/h	114 - 140 mph / 184 - 225 km/h		
Operating Temperature	-22°F	to +149°F / -30°C to	+65°C		

^{*}Varies depending on light package - 125% NFPA Safety Factor








NIGHT SCAN® POWERLITE

The Will-Burt Night Scan® Powerlite is a roof-mounted, fold-down light tower which requires no interior vehicle space. It is typically used on heavy-rescue vehicles, mobile command centers and airport ARFF vehicles. Opposable light fixtures provide equal lighting forward and backward at the same time – 360° of light. Delivering up to 240,000 lumens, the Night Scan® Powerlite is ideal on any vehicle where maximum light is required. The Powerlite 3.0 and 4.5 can be elevated with truck air or optional on-board compressor. The 2.3 comes with a built-in compressor.



Night Scan [®] Powerlite	2.3	3.0	4.5			
Height (ft.) / (m)	7.5 / 2.3	10 / 3	15 / 4.5			
System Weight Range (lb.) / (kg)		139 lb. / 63 kg - 178 lb. / 81 kg				
Auto Deploy & Auto Stow®	Yes	Yes	Yes			
Time to Light	8 seconds	12 seconds	14 seconds			
Number of Lights Available	4	4, 6, 8 or 12	4, 6, 8 or 12			
Light Type Available	LED	LED	LED			
Maximum Lumens	120000	240000	240000			
Full Pan & Tilt Light Positioning	Yes	Yes	Yes			
Opposable Light Fixtures	Yes	Yes	Yes			
VDC / Watts Maximum	12 or 24 / 920	12 or 24 / 1380	12 or 24 / 1380			
VAC / Watts Maximum	N/A	120 or 240 / 9000	120 or 240 / 9000			
Profiler – Space-Saving Fixture Option	No	Yes – 2 or 3 lights	Yes – 2 or 3 lights			
D-TEC* Power Line Detection System Option	No	Yes	Yes			
Beacon Light Option	Yes	Yes	Yes			
Camera Option	Yes	Yes	Yes			
Color Option	Standard Color White. Black Option for Additional Charge.					
*Wind Speed Survival	114 - 140 mph / 184 - 225 km/h	86 - 140 mph / 138 - 225 km/h	69 - 118 mph / 111 - 190 km/h			
Operating Temperature	-22°F to +149°F / -30°C to +65°C					

^{*}Varies depending on light package - 125% NFPA Safety Factor





Night Scan° Powerlite with Profiler



NIGHT SCAN® XTREME

The Will-Burt Night Scan® Xtreme is a roof-mounted, fold-down light tower which requires no interior vehicle space. It has been designed for applications where maximum height is required, such as hilly terrain, locales with mature trees or urban areas with tall buildings. Opposable light fixtures provide equal lighting forward and backward at the same time – 360° of light. The Night Scan® Xtreme can be elevated with truck air or optional on-board compressor. When the situation requires maximum elevation, Night Scan® Xtreme is the light tower you need.

NIGHT SCAN® VERTICAL COMPLETE

The Will-Burt Night Scan® Vertical Complete is a vertically mounted light tower which was created to be installed externally to the side or rear of a vehicle. This light tower includes an onboard compressor for elevation and requires no truck air. Used for elevating lights and/or cameras, it is perfect for smaller vehicles where space is limited. Measuring less than 6 inches (16 cm) deep, it can even fit between the cab and box. The compressor box can be placed below or beside the mast to suit your specific vehicle requirements.

Model	Xtreme 6.0	Xtreme 7.5	Vertical Complete 2.3
Height (ft.) / (m)	20 / 6	25 / 7.5	7.5 / 2.3
System Weight Range (lb.) / (kg)	161 / 73	- 199 / 91	70 / 32 - 85 / 39
Auto Deploy & Auto Stow®	Yes	Yes	Yes
Time to Light	17 seconds	21 seconds	10 seconds
Number of Lights Available	2, 4 or 6	2 or 4	2 or 4
Light Type Available	LED	LED	LED
Maximum Lumens	210000	140000	140000
Full Pan & Tilt Light Positioning	Yes	Yes	Yes
Opposable Light Fixtures	Yes	Yes	No
VDC / Watts Maximum	24 / 920	24 / 460	12 or 24 / 920
VAC / Watts Maximum	120 or 240 / 9000	120 or 240 / 6000	120 or 240 / 6000
Profiler – Space-Saving Fixture Option	Yes	Yes	No
D-TEC® Power Line Detection System Option	Yes	Yes	No
Beacon Light Option	Yes	Yes	Yes
Camera Option	Yes	Yes	Yes
Color Option	Standard color white. Black option for a		dditional charge
*Wind Speed Survival (mph / km/h)	64 - 94 / 103 - 151	62 - 78 / 100 - 126	114 - 140 / 184 - 225
Operating Temperature (°F / °C)	-22 to +149	/ -30 to +65	-22 to +149 / -30 to +65





Night Scan® Xtreme



Night Scan® Vertical Complete

NIGHT SCAN® VERTICAL LIGHT TOWER

The Will-Burt Night Scan® Vertical Tower is a vertically mounted light tower which may be installed internally or externally to the side or rear of a vehicle. Used for elevating lights and/or cameras, it is typically used on heavy rescue vehicles, full-size mobile command centers, airport ARFF vehicles and large wreckers. Delivering up to 240,000 lumens with the Sirion light package, the Night Scan® Vertical Light Tower is ideal on any vehicle where maximum light and height are required.



Night Scan [®] Vertical	5.4-17	6-20	7-25	8-30		
Height (ft.) / (m)	17 / 5	20 / 6	25 / 7.6	30 / 9		
Auto Deploy and Auto Stow®	Yes	Yes	Yes	Yes		
Number of Lights Available	4, 6, 8 or 12	4, 6, 8 or 12	4, 6, 8 or 12	4, 6, 8 or 12		
Light Type Available	LED	LED	LED	LED		
Maximum Lumens	240000	240000	240000	240000		
Full Pan and Tilt Light Positioning	Yes	Yes	Yes	Yes		
Opposable Light Fixtures	Yes	Yes	Yes	Yes		
VDC / Watts Maximum	12 or 24 / 1380	12 or 24 / 1380	12 or 24 / 1380	12 or 24 / 1380		
VAC / Watts Maximum	120 or 240 / 9000	120 or 240 / 9000	120 or 240 / 9000	120 or 240 / 9000		
Profiler – Space-Saving Fixture Option	Yes	Yes	Yes	Yes		
D-TEC II® Power Line Detection System Option	Yes	Yes	Yes	Yes		
Beacon Light Option	Yes	Yes	Yes	Yes		
Camera Option	Yes	Yes	Yes	Yes		
Color Option	Standard color white. Black option for additional charge					
*Survival Wind Speed (mph / km/h)	100+ / 161+	88+ / 141+	74+ / 119+	63+ / 101+		
Operating Temperature	-22°F to +149°F / -30°C to +65°C					



STANDARD DUTY NON-LOCKING INTERNALLY WIRED MAST SPECIFICATIONS

Model	3.3-10	4.7-10	5.7-13	4.3-15	6.7-16	5.4-17	6-20	7-25	8-30
Payload Capacity (lbs.) / (kg)*	100	50	50	100	50	100	100	100	100
Extended Height / (ft. / (m)	8.4 / 2.6	10.2 / 3.1	13.3 / 4	13.4 / 4.1	16.3 / 5	17 / 5.2	20.4 / 6.2	25.4 / 7.7	30.4 / 9.3
Nested Height (ft.) / (m)	3.3 / 1	4.7 / 1.4	5.7 / 1.7	4.3 / 1.3	6.7 / 2	5.3 / 1.6	6 / 1.8	7 / 2.1	8 / 2.4
Approximate Mast Weight (lbs.) / (kg)	35	27	32	45	37	50	55	60	65
Tube Diameter (in.) / (mm)	5-3 / 127-76	4-3 / 102-76	4-3 / 102-76	5-3 / 127-76	4-3 / 102-76	5-3 / 127-76	5-3 / 127-76	5-3 / 127-76	5-3 / 127-76
Number of Sections	5	3	3	5	3	5	5	5	5

^{*}Capacity will be affected by wind sail area. Consult factory.

^{*}Varies depending on light package - 125% NFPA Safety Factor

NIGHT SCAN® IQ

The Intelligent Light Tower System

Night Scan IQ delivers ultimate control over your scene lighting. It can be programmed to deploy automatically to a specific direction and angle. Night Scan IQ always knows where it is directed in relation to your apparatus and displays this graphically on the 4.3" LCD screen. Flexibility is built-in with easy to change settings and real-time feedback. Night Scan IQ is Smart Illumination.

nightscan[®]



ESSENTIAL FEATURES

- Programmable positioning
- Graphical User Interface
- Simple to operate and program
- System status feedback
- Panel Mount optional tethered controller
- Multiplex system compatible
- Available as Folding or Vertical Tower

- Available with Atherion IQ adjustable scene lights
 - 4, 6, or 8 lamps / tower
 - 30,000 lumens / lamp up to 240,000 lumens
 - Power Required / lamp 200 watts
 - 120 VAC 1.7 amps / 240 VAC .84 amps
 - 12 VDC 16.7 amps / 24 VDC 8.4 amps
- Identify the exact light position at any given time with Smart Control System



ATHERION® IQ

Atherion IQ adjustable scene lights provides the ultimate control of your scene lighting.

ESSENTIAL FEATURES

- Variable Illumination
 - Shift from Spot to Floodlight or anything in between
- Dimmable
 - Lower the light output for the situation
- Control Two Light Banks Independently
 - Floodlight and / or Spotlight and / or Flash
- Two light banks can be controlled independently You Decide!
 - Flood and / or spotlight and / or Flash
 - Floodlight for staging area and Spotlight for work area
- Traffic Warning
 - Variable speed flash of one bank or two

Available on all Night Scan IQ light towers

- 4, 6, or 8 lamps / tower
- 30,000 lumens / lamp up to 240,000 lumens
- Power Required / lamp 200 watts
- 120 VAC 1.7 amps / 240 VAC .84 amps
- 12 VDC 16.7 amps / 24 VDC 8.4 amps







nightscan® by Will-Burt

Tower and LED Light Package Options



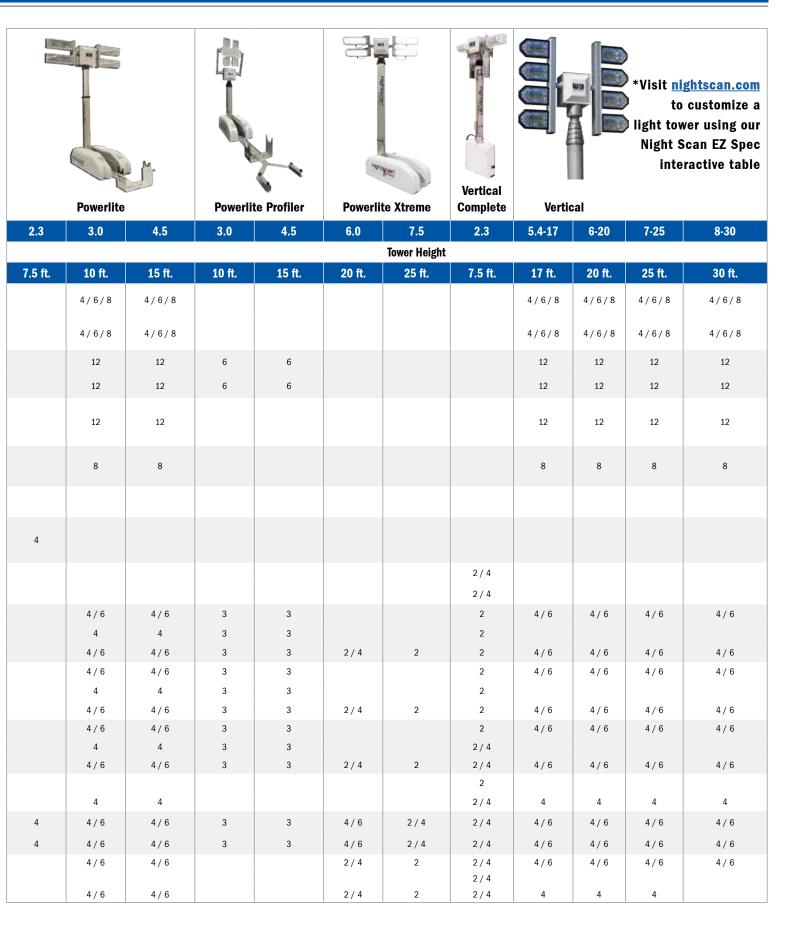


								Chief		Chief Profiler		
							1.0	1.8	2.3	1.8	2.3	
		Light	Lumens /					1	Tower He	eight		
Brand	Model	Warranty	Lamp**	Watts	Voltage	Amps	3.25 ft.	6 ft.	7.5 ft.	6 ft.	7.5 ft.	
W3 WILL-BURT	ATHERION 10	Limited Lifetime	30,000	200	12 / 24	16.7 / 8.4						
WILL-BURT	Triff)	Limited Lifetime	30,000	200	120 / 240	1.7 / .84						
WILL-BURT	sirion	Limited Lifetime	110000 / 6	600	12 / 24 120 / 240	50 / 25 5.5 / 2.75						
WILL-BURT	W3 WILL-BURT	2	72000 / 6	480	120 / 240	4.0 / 2.0						
WILL-BURT	W3 WILL-BURT	2	45000 / 4	300	120 / 240	2.5 / 1.3						
WILL-BURT	WE WILL-BURT	2	22500 / 2	150	120 / 240	1.3 / .7	4	4	4			
WILL-BURT	nightscan*	Limited Lifetime	20000	125	12 / 24	9.2 / 4.6	2/ 4	2/4	6	2/3	2/3	
WILL-BURT	W3 WILL-BURT	5	14000	50	12 / 24 120 / 240	4.2 / 2.1 .42 / .21	2 / 4 2 / 4	2 / 4	2 / 4			
FRC	STATE MAXE	Limited Lifetime*	28000	230 230 336	12 24 120 / 240	19.2 9.6 2.8 / 1.4		2 2 2	2 2 / 4 2 / 4			
FRC	SEEGEN MAX	Limited Lifetime*	28000	230 230 336	12 24 120 / 240	19.2 9.6 2.8 / 1.4		2 2 2	2 2/4 2/4			
FRC	SPEGIRA	Limited Lifetime*	20000	230 230 230	12 24 120 / 240	18.3 9.2 2 / 1		2 2 2	2 2/4 2/4			
FRC	EWOLUTI N	Limited Lifetime*	20000	160 160	12 24	13 6.5		2 / 4 2 / 4	2 / 4 2 / 4			
WHELEN	Pioneer Plus Spot / Flood	Limited Lifetime*	20614 20261	150 150	120 12 / 24	1.3 13 / 6		2/4	2 / 4	2/3	2/3	
WHELEN'	Pioneer Plus Max	Limited Lifetime*	19819 19305	180 225 210	120 12 24	1.5 18.8 8.8		2 2 2	2 / 4 2 2 / 4			

^{*}See manufacturer's web site for limitations of warranty.

^{**}Lumens per light manufacturer specifications - Multiply lumens by number of lamps for total lumens.

MOBILE LIGHTING, VIDEO AND COMMUNICATIONS SOLUTIONS



VALUE-ADDED ACCESSORIES

BEACON LIGHTS

Will-Burt lighting solutions include reliable, compact beacon lights for added visibility and safety. Beacon lights feature a rugged, impact-resistant polycarbonate dome and base, exceptional fiber optics, and a double-flash power supply that automatically adjusts to function at any voltage - from 12V to 24V DC. They meet SAE J1318 Class 3 specifications and are available in LED beacons and a variety of colors: amber, blue, clear, red and green.



REMOTE CONTROLLERS

Will-Burt offers wired and wireless full-function, simple-to-use remote controls. Designed for rugged environments and gloved hands, they can withstand the harshest weather and operating conditions.

All controllers have an emergency stop button for immediate reaction to unexpected situations. All controllers have a one button auto-deploy and auto-stow function to simplify tower operation and they also include a digital display for status feedback.

Choose from our handheld tethered models or a panel-mount version. A full-function, wireless / rechargeable remote-control system with 300' range is available for all Night Scan models. The wireless remote can also be paired with an optional tethered remote control for the ultimate in flexibility and peace of mind operation.



Night Scan Universal Wireless Controller

WIRED REMOTES



Chief and Vertical Complete



Powerlite, Xtreme and Vertical

WIRELESS REMOTE



All Night Scan Models

PANEL MOUNT CONTROLS



Chief and Vertical Complete



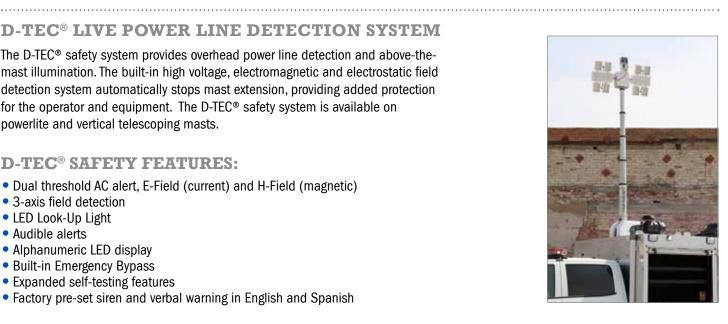
Powerlite, Xtreme and Vertical

D-TEC® LIVE POWER LINE DETECTION SYSTEM

The D-TEC® safety system provides overhead power line detection and above-themast illumination. The built-in high voltage, electromagnetic and electrostatic field detection system automatically stops mast extension, providing added protection for the operator and equipment. The D-TEC® safety system is available on powerlite and vertical telescoping masts.

D-TEC® SAFETY FEATURES:

- Dual threshold AC alert, E-Field (current) and H-Field (magnetic)
- 3-axis field detection
- LED Look-Up Light
- Audible alerts
- Alphanumeric LED display
- Built-in Emergency Bypass
- Expanded self-testing features
- Factory pre-set siren and verbal warning in English and Spanish




PNEUMATIC NON-LOCKING TELESCOPING MASTS

The Will-Burt Pneumatic Heavy-Duty Non-Locking (HDNL) and Super Heavy-Duty Non-Locking (SHDNL) Masts offer a light-weight solution with a high payload lifting capacity. Our Pneumatic Non-Locking Masts also feature high pointing accuracy and long mast life for high performance and dependability. The pneumatic heavy-duty design makes it inherently safe - the payload sits on a "cushion of air" enabling it to better absorb shocks for on-the-move applications*. What's more, the Pneumatic Non-Locking Masts have controlled exhausting of air for smooth and safe retraction. Locking models are available for extended deployments.

ESSENTIAL FEATURES

- Maintains azimuth minimal twist deflection
 - Reliable full-length external keyways
- Operates in extreme environments
 - External wipers protect against sand and dust
- Low maintenance and life-cycle costs
 - Easy to operate and maintain low friction synthetic bearings
- Long life
 - Black hardcoat protects against salt fog corrosion



SUPER HEAVY DUTY NON-LOCKING **MASTS SPECIFICATIONS**

Model*	10-38	12-48
Payload Capacity (lbs. / kg)	1,200 / 544	1,200 / 544
Extended Height (ft. / m)	38 / 11.6	48 / 14.6
Nested Height (ft. / m)	10 / 3	12 / 3.6
Approximate Mast Weight (lbs. / kg)	400 / 181	475 / 215
Number of Sections	5	5
Tube Diameter (in. / mm)	11.25 - 7.5 / 286-191	11.25 - 7.5 / 286-191
Maximum Operating Pressure	35 PSIG (2.4 bar)	35 PSIG (2.4 bar)

LOW-PROFILE NON-LOCKING MASTS SPECIFICATIONS

Model*	7-27	6-29	7-42	6-42	7.3-50
Payload Capacity (lbs. / kg)	300 / 136	200 / 91	300 / 136	200 / 91	200 / 91
Extended Height (ft. / m)	26.7 / 8.2	28.4 / 8.7	41.2 / 12.5	41.2 / 12.5	50 / 15.3
Nested Height (ft. / m)	6.5 / 2	6 / 1.8	6.8 / 2.1	6.3 / 1.9	7.3 / 2.3
Approximate Mast Weight (lbs. / kg)	118 / 53	119 / 54	230 / 104	223 / 101	257 / 117
Sections	5	6	8	9	9
Tube Diameter (in. / cm)	6.75 / 17.15 through 3.75 / 9.53	6.75 / 17.15 through 3 / 7.62	9 / 22.86 through 3.75 / 9.53	9 / 22.86 through 3 / 7.62	9 / 22.86 through 3 / 7.62
Collars	Internal, Non-Locking	Internal, Non-Locking	Internal, Non-Locking	Internal, Non-Locking	Internal, Non-Locking
Maximum Operating Pressure	35 psig (2.4 bar)	35 psig (2.4 bar)	35 psig (2.4 bar)	35 psig (2.4 bar)	35 psig (2.4 bar)

STANDARD DUTY NON-LOCKING MASTS SPECIFICATIONS

Model*	5-20	6-27	7-34	8-30
Payload Capacity	70 lbs. / 32 kg	40 lbs. / 18 kg	40 lbs. / 18 kg	100 lbs. / 45 kg
Extended Height	20 ft. / 6.1 m	27 ft. / 8.2 m	33.8 ft. / 10.3 m	29.8 ft. / 9.1 m
Nested Height	5.3 ft. / 1.6 m	6 ft. / 1.8 m	7 ft. / 2.1 m	8 ft. / 2.4 m
Approx. Mast Weight	45 lbs. / 21 kg	54 lbs. / 25 kg	67 lbs. / 31 kg	64 lbs. / 29 kg
Number of Sections	6	7	7	5
Tube Diameter	5-2.5" / 127-64 mm	5-2" / 127-51 mm	5-2" / 127-51 mm	5-3" / 127-76 mm
Maximum Operating Pressure	20 PSIG (1.4 bar)	20 PSIG (1.4 bar)	20 PSIG (1.4 bar)	20 PSIG (1.4 bar)

^{*}Capacity will be affected by wind sail area. Consult factory.

INFLEXION™ ROOF-MOUNTED TELESCOPING MAST

The Will-Burt Company has partnered with the industry leaders in broadcast vehicle integration for over 30 years. This has allowed Will-Burt to identify advances and achanges in broadcast technology early and design elevation solutions to optimize that technology.

Inflexion™ was designed to meet the elevation requirements of smaller, advanced broadcast devices. The roof-mounted, self-contained Inflexion™ can easily be integrated onto nearly any vehicle, from traditional broadcast vans to small, front-wheel drive vehicles. This allows you to take full advantage of fuel and vehicle cost savings.

STANDARD FEATURES

- Compact, roof-mount design
 - No interior space needed
- Self-contained elevation system
 - No compressor or generator required
- Years of reliable service
 - Field proven design with over 25 years of service 2 year manufacturer warranty
- High payload capacity and height options
 - From 3 ft. / 1.0 m to 25 ft. / 7.5 m
- Accommodates a variety of payloads
 - Antennas, satellite dish, radar, lighting and cameras
- 12 VDC operation
- Color
 - White
- Analog Handheld controller
 - Includes mast up/down function

OPTIONAL FEATURES

- PositionIt
 - Integrated pan and tilt positioner
- InflexionPlus
 - Accomodates full function handheld controller (sold separately)
- Color
 - Black
- Internal wiring or Nycoil
 - Consult factory for specific application
- 24 VDC operation

SPECIFICATIONS

Inflexion Models	1.0	1.8	2.3	3.0	4.5	6.0	7.5		
Extended Height (in. / cm)	39 / 99	60 / 152	79 / 200	108 / 274	168 / 427	228 / 579	287 / 729		
Maximum Payload Capacity (lb. / kg)*	60 / 27	60 / 27	60 / 27	100 / 45	100 / 45	70 / 31	57 / 25		
Approximate Stowed Dimensions (L x W x H) (in. / cm)	41.5 x 15 x 10 / 104 x 38 x 25	37 x 15 x 10 / 94 x 38 x 25	43 x 16 x 11 / 110 x 38 x 23	51 x 16 x 12 / 130 x 41 x 31	63 x 16 x 12 / 159 x 40 x 29	80 x 16 x 11 / 202 x 40 x 28	91 x 16 x 11 / 223 x 40 x 28		
Approximate System Weight (lb. / kg)	60 / 27	63 / 29	66 / 30	105 / 48	110 / 50	123 / 56	134 / 61		
Operating Temperature Range (°F / °C)		-22 to +149 / -30 to +65							

^{*}The added weight of a positioner or D-TEC II will reduce maximum payload capacity. Capacity will be affected by wind sail area. Consult factory.











The AntennaMast model AM2 is a rugged, lightweight, man-portable, aluminum tripod mast designed for rapid payload deployment. The AM2 is extremely flexible and reliable and is capable of elevating multiple devices on a single mast.

PAYLOAD DEPLOYMENT OPTIONS:

- 1. The EZ Raze[™] system with cable winching device and safety brake enables the user to lift and lower heavier payloads in a safe and controlled manner without disassembling the mast system.
- 2. The mast tube lift winch provides a mechanical assist for the lifting of the mast tubes for heavier payloads.
- 3. The user is also able to elevate the mast tubes and payload by breach loading the tubes through the tripod center collar.

KEY FEATURES

- Rapid set-up Includes a tripod with two (2) built-in levels and large no-slip adjustment knobs that are easy to operate. Interlocking mast tubes allow for directional adjustment of the payload.
- Flexible A variety of payload adaptors and accessories are available to accomplish diverse missions.
- Simple No tools or special training are needed for deployment.
- Rugged Designed to meet MIL-STD-810 for use in a variety of harsh environments.
- Durable Components are constructed of aluminum and stainless steel and are covered by a two (2) year warranty.
- Complete system AM2 system includes all components needed to safely deploy rated payload at selected height.
- Transportable Every mast system comes with a rugged wheeled transport bag designed for easy unloading and loading.



Payload Elevation System

Easily elevate and lower multiple antennas and sensors



AM2 with Mast Tube Lift Winch

A FULL RANGE OF INTERCHANGEABLE ACCESSORIES AND PAYLOAD ADAPTORS ARE AVAILABLE FOR THE ANTENNAMAST



KVL, KVK, & KVR TELESCOPIC CABLE DRIVE MASTS

The Family of light duty GEROH Telescopic Cable Drive Masts is characterized by lightweight construction in addition to superior stability, reliability and long life. The KVL, KVK, and KVR mast systems are in use in military and commercial applications such as communications testing, surveillance and lighting and are designed for vehicle, trailer, shelter or field deployment. The mast sections consist of close tolerance precision mast profiles which ensure precise pointing accuracy. Safe deployment and retraction is assured, even with ice or heavy wind conditions.

ESSENTIAL FEATURES

- Automatic locking system (KVR) Deploy at any height
- **Precision tube fit**
- Maintains azimuth
- Powerful cable drive system
 - Deploy and retract in extreme weather conditions
- Optional motor drive system
- Designed for trailer, shelter, vehicle or field mounting
- MIL-STD 810-F & G qualified
- Field Deployment Kit Optional







SPECIFICATIONS

KVL	120 - 2.5 KVL 3	120 - 4 KVL 4	120 - 6 KVL 5	120 - 8 KVL 5	145 - 8 KVL 6	145 - 10 KVL 6
Extended Height (ft. / m)	8.2 / 2.5	13.1 / 4	19.7 / 6	26.2 / 8	26.2 / 8	32.8 / 10
Nested Height (ft. / m)	3.5 / 1.1	4.3 / 1.3	5.1 / 1.5	6.4 / 2.0	5.75 / 1.75	6.9 / 2.1
Payload Capacity (lb / kg)	67 / 30	67 / 30	55 / 25	44 / 20	44 / 20	33 / 15
Approximate Mast Weight (lb / kg)	62 / 28	71 / 32	82 / 37	95 / 43	106 / 48	122 / 55
Number of Sections	3	4	5	5	6	6

KVK	120 - 2.5 KVK 3	120 - 4 KVK 4	145 - 6 KVK 4	145 - 8 KVK 5	170 - 10 KVK 5	170 - 12 KVK 6
Extended Height (ft. / m)	8.2 / 2.5	13.1 / 4	19.7 / 6	26.2 / 8	32.8 / 10	39.3 / 12
Nested Height (ft. / m)	3.5 / 1.14	4.3 / 1.34	6.3 / 1.9	6.9 / 2.1	8.2 / 2.5	8.2 / 2.5
Payload Capacity (lb / kg)	132 / 60	99 / 45	132 / 60	99 / 45	110 / 50	88 / 40
Approximate Mast Weight (lb / kg)	62 / 28	78 / 35	122 / 55	139 / 63	183 / 83	194 / 88
Number of Sections	3	4	4	5	5	6

KVR	145 - 8	145 - 10	145 - 12	170 - 8	170 - 10	170 - 12	170 - 14	170 - 8	170 - 10	170 - 12	170 - 14
KVK	KVR 5	KVR 6	KVR 6	KVR 6	KVR 6						
Extended Height (ft. / m)	26 / 8	32 / 10	39 / 12	26/8	32 / 10	39 / 12	45 / 14	26 / 8	32 / 10	39 / 12	45 / 14
Nested Height (ft. / m)	7.2 / 2.2	8.5 / 2.6	9.9 / 3.0	7.2 / 2.2	8.5 / 2.6	9.9 / 3.0	11.2 / 3.4	6.6 / 2.0	7.6 / 2.3	8.9 / 2.7	9.9 / 3.0
Payload Capacity (lb / kg)	110 / 50	99 / 45	88 / 40	110 / 50	110 / 50	99 / 45	88 / 40	110 / 50	99 / 45	88 / 40	88 / 40
Approximate Mast Weight (lb / kg)	148 / 67	163 / 74	176 / 80	181 / 82	201 / 91	220 / 100	240 / 109	176 / 80	194 / 88	212 / 96	229 / 104
Number of Sections	5	5	5	5	5	5	5	6	6	6	6

Additional sizes available. Specifications are for reference only and are subject to change. Please contact Will-Burt for current and exact specifications. In addition to its masts, Will-Burt Germany also engineers and manufactures its own line of specialty single and double-axle military trailers, designed for maximum mobility with high payload capability and low curb weight.

HURRY-UP PORTABLE PUSH UP TELESCOPING MAST

The Hurry-Up manual push-up mast, can be extended to a full height of 30 feet (9 m) in one minute or less. The Hurry-Up mast features quick lock/release collars. Extend the mast manually by pushing up the sections and fixing them in position. This mast is ideal for fast deployment of light-weight antennas and instruments.

Essential Features

- Rigid Azimuth Locking Collars
 - Quick direction adjustments
- Black anodized finish
 - Corrosion resistant
- Simple design and operation
 - Manual push-up deployment, retraction, and locking of mast

Accessories

(mounting option required):

- Drive-on plate mounting
 - No guylines required
- Removable payload extension stub
 - Easy payload mounting

- External support brackets
 - Permanent vehicle mounting
- Hitch Mount
 - 2" Hitch Removable







2" Removable Hitch

Drive-On Plate



No Guylines Required

External Mount



Shelf and Support Brackets

Hurry-Up Models	710103010	903614	719901610	719900790
Extended Height	30 / 9	24.3' / 7.6 m	16.4' / 5.3 m	7' / 2.1 m
Nested Height	6' 9" / 2 m	5' 9" / 1.8 m	5' 4" / 1.6 m	3' 5" / .9 m
Payload Capacity	20 lb. / 9.1 kg			
Approximate Mast Weight	36 lb. / 16 kg	29 lb. / 13 kg	19 lb. / 9 kg	15 lb. / 7 kg
Number of Sections	6	6	4	3
Tube Diameter	3.5-1.5" / 89-38 mm	3.5-1.5" / 89-38 mm	3.5-2.25" / 89-57 mm	3.5-2.625" / 89-67 mm
Collar Type	Friction Locking	Friction Locking	Friction Locking	Friction Locking
Finish	Black Anodize, MIL-A-8625, Type II, Class 2	Black Anodize, MIL-A-8625, Type II, Class 2	Black Anodize, MIL-A-8625, Type II, Class 2	Black Anodize, MIL-A-8625, Type II, Class 2

CLARK MASTS QT SERIES

The QT Range of lightweight telescopic pneumatic masts are designed to be portable and erected quickly where they are required. Available in a wide range of heights from 3m to 15m and in a range of sizes to suit varying headloads. It is a highly versatile system capable of being field mounted using a folding tripod stand or field guy set. Equally at home when mounted to a vehicle or shelter, the QT Range is designed to be versatile. Made from high strength 16 swg aluminium tube, to save weight, the QT Range is non keyed and each section is fitted with a locking collar. Headloads are quickly attached using the quick clamp 24mm socket.

ESSENTIAL FEATURES

- Lightweight and portable
- · Field, vehicle or shelter mounted
- Extended heights from 9.8 ft. / 3m to 49.2 ft. / 15m
- Payload capacity up to 50 lb. / 22.5 kg
- Integral handpump
- Locking collars
- 24mm quick clamp top socket









TECHNICAL **SPECIFICATIONS**

- 1. Aluminium alloy sections
- 2. Handpump
- 3. Mounting studs M8
- 4. Water-drain plug
- 5. Air-release screw
- **6.** Section-clamping screws
- 7. Guy collar
- 8. Quick-clamp for headload



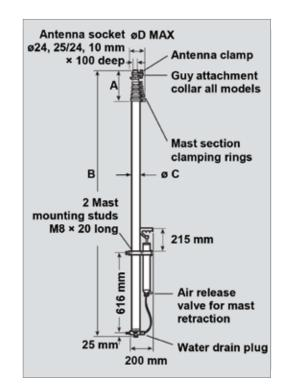






SPECIFICATIONS


Model Number	CQTX4-6/ HP	CQTX6-6/ HP	CQTX8-6/ HP	CQTX10-6/ HP	CQTX12-6/ HP
Deployed Height (ft. / m)	13.1 / 4	20 / 6.1	26 / 7.9	33.3 / 10.1	40 / 12.2
Payload Capacity (lb. / kg)	44 / 20	44 / 20	44 / 20	39 / 18	33 / 15
Time to Extend (seconds)	15	30	40	50	60
Time to Retract (seconds)	10	20	30	40	45
A - Collar Stack (in. / mm)	9.9 / 250	9.9 / 250	9.9 / 250	9.9 / 250	9.9 / 250
B - Stowed Height (in. / mm)	41.4 / 1050	59.1 / 1500	70.9 / 1800	86.7 / 2200	104.4 / 2650
C - Base Tube ø (in. / mm)	3.5 / 88.9	3.5 / 88.9	3.5 / 88.9	3.5 / 88.9	3.5 / 88.9
D - Max. Collar ø (in. / mm)	5.6 / 140	5.6 / 140	5.6 / 140	5.6 / 140	5.6 / 140
Top Section ø (in. / mm)	2.25 / 57	2.25 / 57	2.25 / 57	2.25 / 57	2.25 / 57
Safe Unguyed (mph / km/hr) (1ft² / 0.1m²)	60 / 100	60 / 100	50 / 80	40 / 65	40 / 65
Safe Guyed (mph / km/hr) (1ft² / 0.1m²)	80 / 128	80 / 128	80 / 128	80 / 128	75 / 120



CLARK MASTS QT SERIES

GROUND TRIPOD

This very stable stand folds vertically and is easy to carry and store. All Mk VI Tripods an either be stored vertically or horizontally. Suitable for non-rotatable masts up to 15 meters.



CLARK MASTS



Horizontal storage position

Example 2: Tripod legs manually adjustable at ground level, recommended position for Mk VI Tripod with leg lengths 1500, 1750, and 2000 mm.





Vertical storage position

QT SERIES MK VI TRIPOD

GROUND / VEHICLE / SHELTER TRIPOD WITH TRIPOD MOUNTING BRACKET

The Tripod Mounting Bracket can be fixed onto a wall, vehicle, or shelter. A Ground / Vehicle / Shelter Tripod is foreseen with a Locking Block which enables the user to attach this tripod to the Tripod Mounting Bracket for compact vertically storage, **with or without the mast.** Suitable for non-rotatable QT masts up to 15 meters.

USE OF THE TRIPOD MOUNTING BRACKET

Tripod Mounting Bracket Tripod Mounting Bracket with Tripod Stand and Mast Mounted Tripod Mounting Bracket with Tripod Stand Mounted



MK VI TRIPOD SPECIFICATIONS (Non-Rotatable Only)

Description	Weight (lb. / kg)	Max Mast Height (ft. / m)
Tripod Mk VI - 4m mast	25.2 / 11.4	13.1 / 4
Tripod Mk VI – 6m mast	28.0 / 12.7	19.7 / 6
Tripod Mk VI – 8m mast	30.9 / 14.0	26.3 / 8
Tripod Mk VI – 10m mast	34.0 / 15.4	32.8 / 10
Tripod Mk VI – 12m mast	36.9 / 16.7	39.4 / 12

CLARK MASTS QT SERIES

ACCESSORIES





MAST WALL MOUNTING BRACKET

For permanent fixture of the mast, used in pairs.



MAST MOUNTING RING

For permanent fixture of the mast, used in combination with the mast mounting studs.



QT CANVA

S COVER

Light-grey canvas cover for mast head protection against dust, rain and snow.



QT HANDPUMP CANVAS COVER

Canvas cover for handpump protection, against dust, rain and snow.

> Non-Rotatable Masts Only



TOP ADAPTOR

The adaptor has a circular flange to accept universal camera fixing bolts. Features a central cable routing facility for end fed cameras.

Weight: 0.30 kg



SADDLE CLAMP

For non-permanent fixture of the mast, used in pairs, making the mast instantly removable.



ROOF BEARING

All roof bearings are foreseen with rubber seals to avoid water infiltration.



BASE MOUNTING BRACKET

Used in combination with a roof bearing.

Non-Rotatable Masts Only



CAMERA ADAPTOR

A 24mm spigot adapter to fit the standard camera thread (¼" whitworth) which allows rapid mounting of equipment and cameras to a Clark mast

Non-Rotatable Masts Only



WHEEL MOUNTING BRACKET

For temporary fixture of a mast using the weight of a vehicle.

Non-Rotatable Masts Only



GUYING KIT

1 Level Guy: (Up to 33 ft. / 10m) 2 Level Guy: (33 ft. / 10m and above)





Mount a variety of payload equipment



LARGE UNIVERSAL ANTENNA ADAPTOR

Mount a variety of payload equipment

IMAGE NOT AVAILABLE

SOLID STRAIGHT ADAPTOR

INTEGRATED VIDEO SYSTEMS

Will-Burt's video systems have been designed for integration into the wide variety of elevation and light tower solutions. Video solutions have been specifically designed for many industries such as Fire and First Responders, Broadcast, Security, Police, Towing, Oil and Gas, Mining and Construction. Will-Burt can also design custom packages to meet your unique requirements.



Inflexion™ Roof-Mount, Fold-Down Mast



Hurry Up Portable, Push Up Mast



GEROH KVL Robust, Crank Mast



Night Scan® HDT Heavy-Duty Towing Light Tower



Night Scan®Command Center Application



Night Scan® Light Tower with Camera

VIDEO CAMERAS

Silent Sentinel HD PTZ Camera

Rugged PTZ Camera with HD Video Options

SDI or IP Available

The Silent Sentinel Oculus HD PTZ Camera is a compact, rugged, continuous rotation PTZ camera that has been specifically designed for harsh and challenging environments. Utilizing the latest HD camera modules, the Oculus can provide HD-SDI or IP video outputs.



Silent Sentinel HD PTZ Camera Plus IR Illuminator

Rugged PTZ Camera with HD Video

Infrared Illuminator: 100 Meters

SDI or IP Available

The Silent Sentinel Oculus HD Infrared Illuminator with built-in LED illuminators ensures the capture of images 24 hours per day.



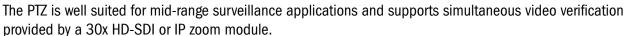
Silent Sentinel EVO2 HD PTZ Camera Plus Thermal Imager

Rugged PTZ Camera with Dual HD-SDI Video and Thermal Modules

SDI or IP Available

The Silent Sentinel Oculus EVO2 utilizes the very latest in both thermal core and lens technology, providing advanced surveillance capabilities in the most extreme conditions.

The continuous rotation dual sensor PTZ camera uses an uncooled LWIR thermal sensor, delivers 640 x 512 pixel resolution, and offers a range of fixed lenses up to 35mm and an HD visible sensor.





HD Video Camera						
Video Camera	Silent Sentinel HD Silent Sentinel IR HD Silent Sentinel E					
Camera Type	PTZ - SDI or IP PTZ - SDI or IP PTZ - HD-SDI or W/Infrared Illuminator - 100 meters PTZ - HD-SDI or IP W/Thermal Ima					
Lens		4.3mm to 129.0mm				
Image Sensor	1/2.8" type Exmor CMOS sensor					
Resolution	2.13MP					
Optical Zoom / Digital Zoom	30x / 12x					
Low Light	Color 0.01 lux / Mono 0.0008 lux					
Signal System	HD: 1080p (1920 x 1080) SD: NTSC / PAL					
Pan & Tilt	360° pan / +90° to -30° tilt					
Ingress Protection	IP67 - Waterproof					
Communications	Pelco-D, Pelco-P, CBC OCP485, Forward Vision Mic1 FV300, Philips, Vicon					
Camera Warranty		2 years				

Thermal Imager					
Silent Sentinel EV02					
Detector type	Uncooled VOx Microbolometer				
Pixel size	12µm				
Spectral band	7.5-14µm (LWIR / 8-14µm)				
Thermal sensitivity	≤50mK at 25°C, F1.0				
Array format	640 x 512				
Frequency	50Hz				
Image control	Polarity: White hot / Black hot / Various color palettes Orientation: Invert / Revert				
Focus	Automatic / manual				
Zoom	1x to 8x (0.1 steps)				
FOV	13mm				
Color options	Black / white				

VIDEO CAMERAS

POSITION TO PTZ CAMERA

Rugged PTZ Camera with high-powered video imaging

The PositionIt video camera provides pinpoint accuracy and high-powered video imaging options that offer enhanced safety and security. Built on Will-Burt's rugged PositionIt pan and tilt platform, the PositionIt camera system excels when subjected to the harsh conditions experienced by a mobile video system. Seamless functionality is assured with an operating system that integrates seamlessly with the elevation control system.

rideo imaging PositionIt pan and tilt conditions experienced by g system that integrates

Video Camera	Will-Burt PositionIt HD		
Camera Type	PTZ HD-SDI		
Lens	4.25mm to 170.0mm		
Image Sensor	1/2.8" type Sony CMOS sensor		
Resolution	2.12MP		
Optical Zoom / Digital Zoom	40x / 32x		
Low Light	Color 0.01 lux / Mono 0.002 lux		
Signal System	HD: 1080p (1920 x 1080) SD: NTSC / PAL		
Pan & Tilt	360° continuous pan / +90° to -90° tilt		
Ingress Protection	IP 68 - Waterproof		
Communications	Pelco-D, Pelco-P, VISCA		
Other Features	Dynamic Noise Reduction, Digital Image Stabilization, Intelligent Motion Detection		
Available Colors	Black / White		
Camera Warranty	2 years		





VIDEO CAMERAS

Analog IR Camera

Stationary Surveillance Camera

Available in narrow or wide viewing angle

Aluminum Shell Side CCD Camera



Wonwoo PTZ Camera with IR HD-SDI or IP

Ideal for use in harsh environments

Surveillance and scene monitoring with IR feature

The weatherproof IR PTZ camera with pan/tilt mechanism is ideal for use in harsh environments. It incorporates a powerful 20x optical zoom lens, allowing for a zoom capacity of up to 240x when used in combination with its 12X digital zoom. The integrated Advanced BLC technology is used to improve the cameras dynamic range by 128 times, resulting in high definition image reproduction during extreme high contrast environments. HD-SDI or IP video options.



Viper HD PTZ Camera

The richest viewing experience possible

IP H.264 Video Encoding

The Viper High Definition Pan/Tilt/Zoom Camera provides high resolution broadcast video with a notably sharper, crisper and clearer picture. Features that include Hydrophilic "self cleaning" glass window, Wide Dynamic Range (WDR), Electronic Image Stabilization, and DeFog deliver a consistent image regardless of environmental conditions.



Video Camera	Will-Burt PositionIt HD		WONWOO	Viper HD
Camera Type	PTZ HD-SDI	Analog	PTZ - SDI or IP w/Infrared Illuminator	PTZ – IP High Definition
Lens	4.25mm to 170.0mm	8mm / 2.8 mm	4.7mm - 94.0mm	4.3mm - 139.0mm
Image Sensor	2.12MP 1/2.8" type CMOS sensor	Sharp CCD	1/3" 2.2M Pixel CMOS Sensor	2MP CMOS High Definition
Resolution	1920 x 1080	510 x 492 / 420 TV lines	1920 x 1080 pixels - 1080p	1080 x 720
Optical Zoom / Digital Zoom	40x / 32x	Fixed	20x / 12x	30x / 10x
Low Light	Color 0.01 lux / Mono 0.002 lux	0 LUX with 10 IR LED's	0.0005 LUX with 12 IR LED's / 120m	N/A
Pan & Tilt	360° continuous pan / +90° to -90° tilt	No	360° endless pan / 15° - 270° tilt	360° endless pan/tilt
Ingress Protection	IP68 waterproof	IP67 - Waterproof	IP66 - Outdoors	IP67 - Waterproof
Camera Warranty	2 years	1 years	1 years	3 years

VIDEO CAMERA CONTROLLERS

Pelco-D Compatible Controller with LCD screen

The Pelco-D compatible handheld controller with LCD screen has all of the features necessary to optimize the performance of the PositionIt positioner. Precision joystick controller flawlessly controls the pan and tilt functions. Includes LCD screen, keyboard and programmable presets that simplify operation. The positioner handheld controller can also be optionally used in conjunction with the pan and tilt positioner controller.



Input Voltage	12 V DC
Communication Interface	RS485
Operating Temperature	32°F to 122°F / 0°C to 50°C
Dimensions	6.6 x 5.4 x 4.2 in. / 168 x 136 x 105 mm

Wonwoo PTZ Mini Controller

Works with all Wonwoo models

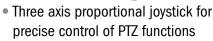
- 3-Axis joystick control of PTZ functions
- Preset position control (4 positions)
- IR ON / OFF button
- Fan & heater ON / OFF function
- Slave keyboard support



WONWOO

Viper PTZ Multi-function Desktop Controller

Works with all Viper models





- Simple setup of presets and tour functions
- Supports Viper field firmware upgrades

POSITIONER CONTROLLER

Works with Will-Burt Mobile and Static Positioners

The 19-inch (2U) Rack Mount Positioner Controller from Will-Burt is loaded with new features. You will always know the status of the positioner with real-time positional, speed, and status feedback. Control multiple positioners and third-party equipment with a single controller. This controller is optimized for positioners with stow and deploy buttons located on the front panel.



The latest Positioner Controller from Will-Burt will simplify deployment and operation of communications and video equipment.

Essential Features

- LCD Home Screen displays real-time positioner information
- LCD Selector Menu provides additional control functionality
- Control third-party equipment through (7) digital discrete outputs with USB and RS-485 inputs
- Control multiple positioners in single system through address selection
- Positioner control with front panel directional push buttons and configurable 'Stow' and 'Unstow' presets
- Pelco-D over RS-485 half-duplex output to positioner
- 100-240VAC input voltage with 24VDC output voltage to positioner

Input Voltage	100-240VAC			
Output Voltage	24VDC			
Communication Interface	Pelco-D over RS-485 half-duplex at 2400 bps			
Operating Temperature	32°F to 122°F / 0°C to 50°C			
Dimensions	19 x 3.5 x 11.7 in. / 48.26 x 8.81 x 29.8 cm			
Weight	6.6 lbs. / 3kg			





MOBILE VIDEO RECORDING

Hybrid Mobile DVR

Will-Burt offers mobile DVRs that cover virtually every need and budget. From simple SD card recording with simultaneous viewing on a guad LCD screen to robust hybrid DVRs that can accept nearly any video signal and record and output in HD resolution.

Our full-featured Hybrid DVRs can accept signals in IP digital, HD-SDI and analog format. Multiple ports for each ensure that you will have full recording capabilities for all of the cameras on your vehicle or command center. An internal 4TB HDD captures all of the data and a 2TB SSD (solid-state drive) option is available. Wi-Fi N and a cellular modem enable instant transmission from the scene. Several other features round out the robust Hybrid DVR capabilities.



Specifications 5478103 / 5478105 5478104 / 5478106 4TB HDD 5478103 / 4TB HDD 5478104 / 2.5" Internal Drive 2TB SSD 5478105 2TB SSD 5478106 9 **Total Channels** 9 **IP-CAM Channels** 4 4 Maximum incoming bandwidth for IP-CAM 40Mbps 40Mbps **HD-SDI Channels** 1 1 **Analog Channels** IP-CAM: 120/100fps@1080p/720p HD-SDI: 25fps@1080p, 60/50fps@720p Max. Record/Playback capabilities: Analog: 120/100fps@960H/D1/Half-D1/CIF WiFi: Compliant 802.11b/802.11g/802.11n/802.3/802.3u Yes WiFi and USB support for remote access, with dual streaming support Yes Yes Non-AT&T Cellular Modem Carriers AT&T Hegaplex operation: Simultaneous Recording, Yes Yes Playback, Backup, Control and Remote Access Smart Search & Playback Yes Yes VGA/CVBS output with 3-D de-interlace & de-noise Yes Yes for best picture quality with resolution up to 1920 x 1080 Up to 4 alarm inputs, car speeding pulse input, car engine revolution signal input Yes Yes Built-in G sensor for alarm of acceleration, brake, left/right turn Yes Yes Built-in GPS to support Google Earth and Google Maps Yes Yes Ethernet: (2) 10/100 Mbps, RJ45, auto MDI/MDIXDI/MDIX Yes Yes 10V DC - 35V DC / Max possible amp draw 3.8 amps Operating Voltage (Typ.: 12V DC @ 1.8 amps) Weight 5.5 lbs. / 2.5kg 7.1" wide x 2.5" high x 9.1" deep / Case Dimensions 180mm wide x 63mm high x 229mm deep

DVR with Ouad LCD Monitor

Will-Burt's DVR with Quad LCD Monitor provides standard definition recording and video quality. This Microsoft Windows based system is idea for recording events that do not require watermarking and encryption. This combination unit is a convenient and cost effective solution for viewing and recording a variety of events from up to 4 cameras.

Features

- 7" Quad Screen DVR Color LCD Monitor
- Up to 32GB SD Card Storage

- 4-channel video input: 1.0Vp-p, 75Ω
- DVR video resolution: 800 x 600 / 720 x 480/640 x 480/320 x 240
- Display resolution (H x V): 800 x 480 pixels (RGB) DVR video frame: 20fps at 800 x 600, 30fps at 720 x 480, 30fps at 640 x 480, 60fps at 320 x 240 pixels



Position (*) It

Introducing the new PositionIt range of positioners with improved, next-generation control electronics and software while retaining the rugged reliability of the original PositionIt range. The new PositionIt series is dimensionally and electrically identical to the first generation with fully backwards compatible electronics and software. Improved motor control is assured with higher resolution speed control, slower minimum speeds, and user adjustable minimum speeds and speed ramps. The new GUI for configuring and commissioning allows users to set and adjust many features that were originally factory set only. It also boasts many new features such as the ability to receive positional feedback, set home position and limit stops and fault diagnostics.



ESSENTIAL FEATURES

- Designed, Manufactured, and Tested to excel in Mobile Applications
 - Hardened metal gears
 - MIL-STD 810 certified by independent laboratory
- Strong, lightweight construction
 - Die-cast aluminum housing
 - Stainless steel fasteners
- New Graphical User Interface (GUI)
 - Greater level of control with user set features
 - Faster set-up
 - Positional feedback
- More precise than ever
 - Higher level of motor control
 - Greater positional accuracy
- Regenerative Braking
 - On motor shaft
- Flexible Connection
 - Bottom or side
- Universal mounting plate
 - Suitable for most common payloads
- Pelco-D over RS-485 Communications
- Weather-proof
 - IP 68 Rated
- Long Operational Life
 - 2-year warranty
- Backwards compatible

SPECIFICATIONS

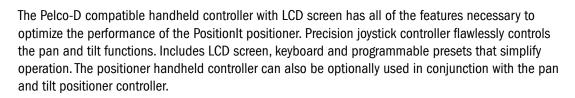
Model	PI-150	PI-75	PI-35	
Payload Capacity* (ft lb / Nm)	150 / 202	75 ft / 101	35 / 47	
Height (in. / mm)	11.32 / 287.7	11.32 / 287.7	9.7 / 246	
Width (in. / mm)	12.4 / 314	9.21 / 234	10.8 / 273	
Depth (in. / mm)	6.8 / 171	6.8 / 171	5.7 / 144	
Weight (lb / kg)	37 / 16.8	35 / 16	19.5 / 8.9	
Operating Temperature	-40°0	c to 60°C / -40°	F to 140°F	
IP Rating	IP68 - Wate	n) and Dustproof		
Pan Axis	400° (± 200°)			
Pan Speed (proportional)	0.02 to 6.5° / second		1° to 12° / second	
Tilt Axis		180° (± 90°)	
Tilt Speed (proportional)	0.02 to 5.5° / second		1° to 12° / second	
Backlash	≤ 0.15°			
Repeatability	≤ 0.3°			
Maximum Continuous Power	44 W			
Maximum Running Current	1.85 amps			
Input Voltage		Converters availa and AC power so	ırces	

^{*}Capacity measured at 12 inches or less from the tilt axis. Dimensions and weights are for reference only and are subject to change. Contact Will-Burt for current engineering specifications.

POSITIONER CONTROLLERS

The latest positioner controller from Will-Burt is loaded with new features. You will always know the status of the positioner with real-time positional, speed, and status feedback. Control multiple positioners and third-party equipment with a single controller. This controller is optimized for positioners with stow and deploy buttons located on the front panel.

The new Positioner Controller from Will-Burt will simplify deployment and operation of communications and video equipment.











For Static Applications

Introducing the AccuPoint range of positioners, retaining everything that was great about the original static mounted range but now includes our improved next generation control electronics.

The AccuPoint series is dimensionally and electrically identical to the first generation of Will-Burt positioners with backwards compatible software. Improved motor control is assured with higher resolution speed control, slower minimum speeds, and user adjustable min speeds and speed amps. The new GUI for configuring and commissioning allows users to set home positions, receive position feedback, and adjust many other features that were originally factory set standards. Rugged and robust as ever before, AccuPoint can withstand the harshest weather conditions.



- Backwards compatible
- Faster setup
- Positional feedback
- Greater level of control with user set features
- Rugged and robust

- IP68 Rated
- Pelco D over RS485 Communications
- Higher level of motor control and greater positional accuracy
- 3 year warranty



	AP-50		AP-	AP-30		AP-8	
	Side Mount	Over the Top	Side Mount	Over the Top	Side Mount	Over the Top	
Height (Standard) (in. / mm)	9.3 / 235.1	9.8 / 248.1	7.4 / 187	8 / 204	5.2 / 131	5.8 / 146.2	
Platform Width (in. / mm)	7 / 177.2	9.2 / 234	7 / 178.7	7.8 / 197	6.4 / 162.1	5.8 / 147	
Total Width (in. / mm)	15.8 / 400.9	9.6 / 243.6	14.6 / 369.8	8.2 / 207.5	12.2 / 309.5	6.2 / 158.1	
Depth (without plugs) (in. / mm)	7 / 17	7 / 177	6 / 152.8	5.9 / 149.64	5.2 / 132	5 / 127	
Weight (lb. / kg)	< 27.4 / 12.45	< 29.7 / 13.5	< 14.55 / 6.6	< 14.7 / 6.7	< 5.5 / 2.5	< 5.07 / 2.3	
Voltages		24 VDC - 0	converters available fo	or 12 VDC and AC pov	ver sources		
Pan Gear Box Speed (Max)	30°,	/sec	48°,	/sec	24°	/sec	
Tilt Gear Box Speed (Max)	10°	/sec	12°/sec		6°/sec		
Capacity (ftlb.)	50		30		8		
Pan Range	±18	30°	±180°		±180°		
Tilt Range	±90°	+90° / -45°	±90°	+90° / -45°	±90°	+90° / -45°	
Backlash	0.1	.5°	0.15°		0.15°		
Repeatability	< 0	.3°	0.3°		< 0.3°		
Ingress Protection	IP	68	IP68		IP68		
Temperature Range (°F / °C)	-4 to 122	/ -20 +50	-4 to 122 / -20 +50		-4 to 122 / -20 +50		
Max Current Draw	1.8	5 A	1.85 A		0.85 A		
Protocol	RS485 /	Pelco D	RS485 / Pelco D		RS485 / Pelco D		
Absolute Positioning	YES		YES		YES		
Positional Feedback	YES		YES		YES		
Application	Static Mount		Static Mount		Static Mount		
Housing Color	Gr	rey	Grey		Grey		
Addresses	User Se	t via GUI	User Set via GUI		User Set via GUI		

CONTACT YOUR SALES REPRESENTATIVE TODAY





Contact Us Complete a Contact Form

WILL-BURT NORTH AMERICA

WORLD HEADQUARTERS

401 Collins Boulevard, Orrville, OH USA 44667 Telephone: +1 330 682 7015 Mast Customer Service: +1 330 684 4000 Fax: +1 330 684 1190 Email: info@willburt.com

WILL-BURT ASIA

SINGAPORE SALES OFFICE

1 Fullerton Road, #02-01 One Fullerton, Singapore 049213 Telephone: +65 6832 5689 Fax: +65 6722 0664 / Email: info@willburt.com

INTEGRATED TOWER SYSTEMS

A WILL-BURT COMPANY

2703 Dawson Road Tulsa, OK 74110 Telephone: +1 800 850 8535 Fax: +1 918 749 8537 Email: programs@itstowers.com

WILL-BURT TÜRKÍYE

Ahi Evran OSB Mahallesi, Nahcivan Caddesi, No: 8/2, Sincan, Ankara 06935 Telephone: +90 535 662 9060 / Fax: +90 312 502 6970 Email: info@willburt.com

WILL-BURT **UNITED KINGDOM**

Unit 5b, Station Approach Four Marks, Alton Hampshire, GU34 5HN, United Kingdom Telephone: +44 (0) 1403 265532 Fax: +44 (0) 1403 259072 / Email: info@willburt.com

CLARK MASTS

A WILL-BURT COMPANY

18-20 Ringwood Road, Binstead, Isle of Wight, PO33 3PA, England Telephone: +44 (0) 1983 563691/567090 Fax: +44 (0) 1983 566643/811157 E-mail: sales@clarkmasts.com

The Will-Burt Company, headquartered in Orrville, Ohio, USA, is the world's premier manufacturer of mobile telescoping masts, towers and pan and tilt positioners. We offer virtually every mobile payload elevation and integration solution for defense, government, first responders, cellular and mobile, broadcast, energy production and other markets. Will-Burt also offers contract manufacturing, metal fabrication, powder-coating, and rapid prototyping services. Will-Burt is an international company with offices and manufacturing in the USA, England, and Germany along with offices in Singapore and a joint venture in Turkey. All Will-Burt Company manufacturing locations are backed by a certified ISO 9001:2015 Quality Management System. Incorporated in 1918, Will-Burt is 100% employee

ISO 9001:2015









WILL-BURT

GERMANY

Fischergasse 25

D-91344 Waischenfeld, Germany

Telephone: +49 9202 180

Fax: +49 9202 1811

Email: info@willburt.com